


Side-lit Panel

P01CO







Atted voltage frequency $\frac{1}{20}$ CB SAA $\widehat{}$ Refs $\widehat{}$ $\widehat{}$ Refs $\widehat{}$ $\widehat{}$ Refs $\widehat{}$ Refs $\widehat{}$ $\widehat{}$ Refs $\widehat{}$ $\widehat{}$ Refs $\widehat{}$ $\widehat{}$ Refs $\widehat{}$ Refs $\widehat{}$ $\widehat{}$ Refs $\widehat{}$ $\widehat{}$ Refs $\widehat{}$

1.Features

-Ideal for retro-fit of existing T8 / T5 fixture

- -PMMA light guide for reliable quality
- -Flexible sizes for different projects

-Play and plug

- -Up to 120lm/w energy saving
- -50,000 hours lifetime (L80B10)



2.Application

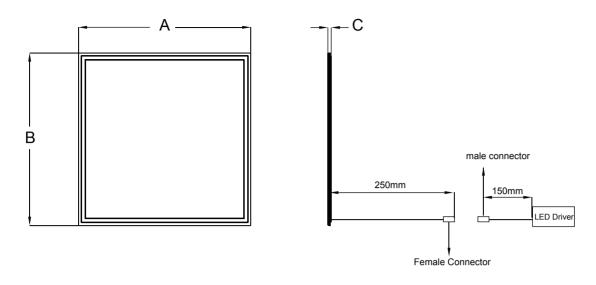
- OFFICE
 Meeting rooms,Open-plan offices,Offices,
 Sanitary areas
- EDUCATION
 Classrooms,Cafeteria,Chemical Lab ,Pools

• SHOP & RETIAL

Shopping mall, Supermarkets, Retail stores,

 ARCHITECTURAL Library,Concert hall,

3.Product Dimension



Model NO.	SizeA(mm)	Size B(mm)	Size C(mm)	Panel Cable Length(mm)	Driver Cable Length(mm)
P01CO-40XX-6262	620	620	10	200	150
P01CO-40XX-0606	595	595	10	200	150
P01CO-40XX-1203	1195	295	10	200	150
P01CO-54XX-1206	1195	595	10	200	150
P01CO-22XX-0603	595	295	10	200	150
P01CO-15XX-0303	295	295	10	200	150

4. Parameter

Power	Efficiency		
(W)	100lm/W	120lm/W	
54	5400	6480	
40	4000	4800	
40	4000	4800	
40	4000	4800	
22	1760	2640	
15	1050	1800	
	(W) 54 40 40 40 22	(W) 100lm/W 54 5400 40 4000 40 4000 40 4000 22 1760	

Notes:

• above lumens based on 4000K Ra : 80

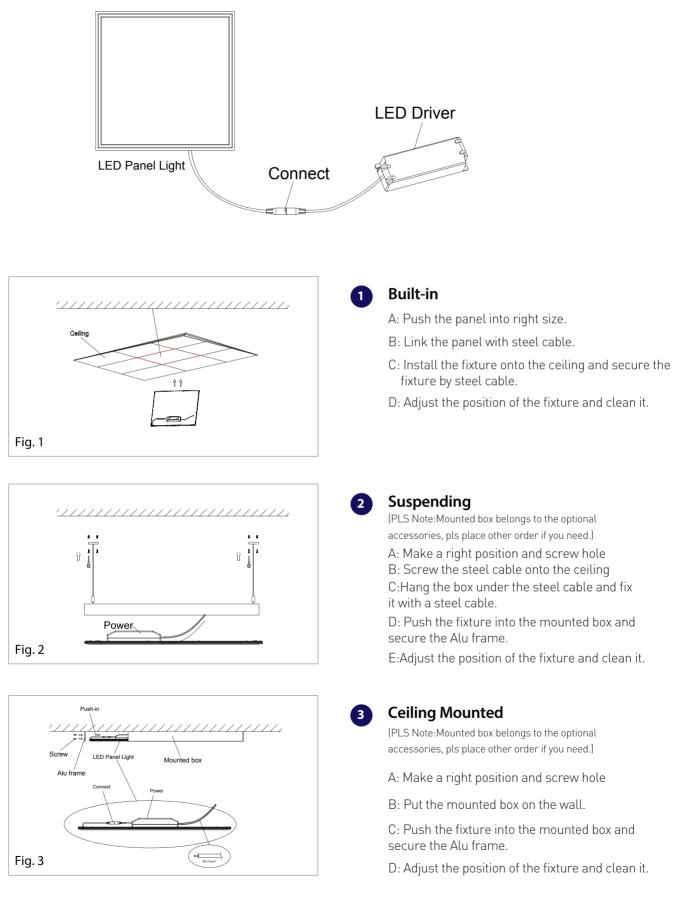
All values in +25°C ambient temperature,

luminous flux tolerance +-5%, output power tolerance +-5%.

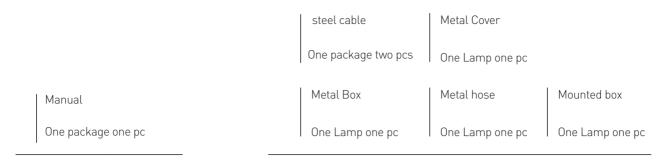
Light Source : 4014/2835 SDCM<3 or 5 CRI Range : 80 / 90 CCT Range : WW(3000K) NW(4000K) DW(5000K) CW(6500K) AC Input : 220-240V 50/60Hz L90B50 @Ta 25°C : 50000h Beam Angle : 120° Light Efficiency : 100Lm/W, 120Lm/W Size(mm) : 1206/1203/6262/0606/0603/0303 Recommended Installation Height : 2-6M PF:>0.93 THD<20% Power Efficiency:>0.90 Temperature : (Storage : -40~+85°C) (Operating : -20~+40°C)

5. Standard Installation

Install Map



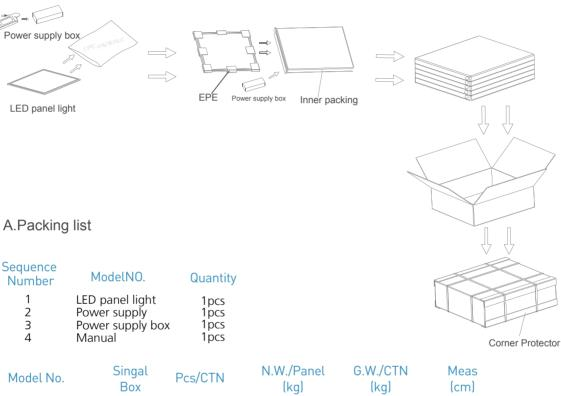
Pls note : Above installation" A" belongs to our standard installation, if you want to choose our way of "B" and "C" installation then you need to select our optional accessories and pay.



Optional accessories



6.Packaging



Model No.	Singal Box	Pcs/CTN	N.W./Panel (kg)	G.W./CTN (kg)	Meas (cm)
P01C0-1206	1	2	6.9	17.28	124*66*10
P01C0-1203	1	5	3.16	28	125*34*23
P01C0-6262	1	5	3.42	22.18	68*68*23
P01C0-0606	1	5	3.1	20.04	65*65*23
P01C0-0603	1	5	1.617	10.58	65*35*23
P01C0-0303	1	10	0.835	22.5	67*34*23

PLS Note : The current of the package's message pls check with the relative sales .

7. Attention

This specification is for reference only, we reserve the right to change without notice. If you need the updated info, please contact local distributors or visit our website at http://www.ervan.cn

This product is non-resistant to some chemical substances, please contact the manufacturer for the details.

ERVAN reserves the right of final explanation.